

2024 SECURED FINANCIAL PERFORMANCE with the largest restructuring program in history

with the largest restructuring program in history



2024

SUCCESSFUL LAUNCHES

of outstanding products





T-CROSS



2024

STRENGTHENED

product reputation



Volkswagen Golf
"Goldenes Lenkrad 2024"



Volkswagen ID.7
"Award winner"
"ADAC Autotest 2024"









Canada

with all-time sales record

USA

highest sales since 2013

Mexico

defending #3 brand position

~2.6 million SALES

without China +5% vs 2023

Market leader in **Europe**with 10.5% market share

China

#1 in ICE (16% market share) and #9 in BEV

Virtus (Polo base) #1 in **India** with 31% segment share

#2 in **SAM Region** (+1.4 pp vs. 2023), Polo is our best seller model in the region and T-Cross #1 in SUV segment



Dominating the domestic market in 2024



→ TOTAL MARKET SHARE 19.1%

→ BEV MARKET SHARE 16.3%











































FY 2024 Result

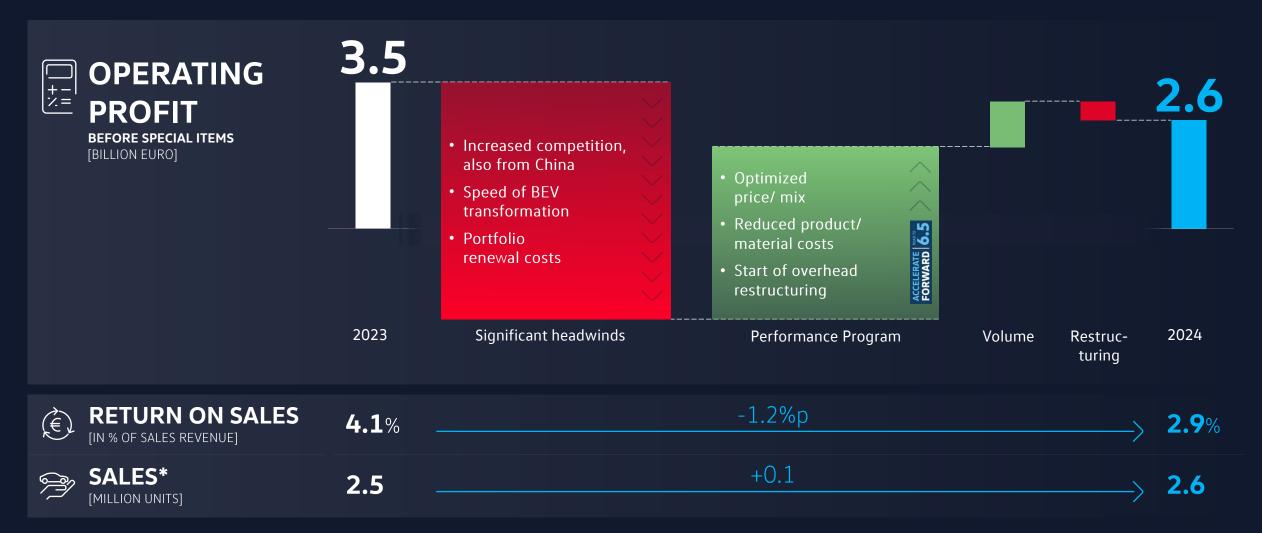
Solid financial performance with operating profit impacted by non-operating factors

		2023	2024
	SALES* [MILLION UNITS]	2.5	7 2.6
7	SALES REVENUE [BILLION EURO]	86	₹88
Х= 	OPERATING PROFIT BEFORE SPECIAL ITEMS [BILLION EURO]	3.5	2.6
(\in)	RETURN ON SALES [IN % OF SALES REVENUE]	4.1%	2.9%



Operating Profit

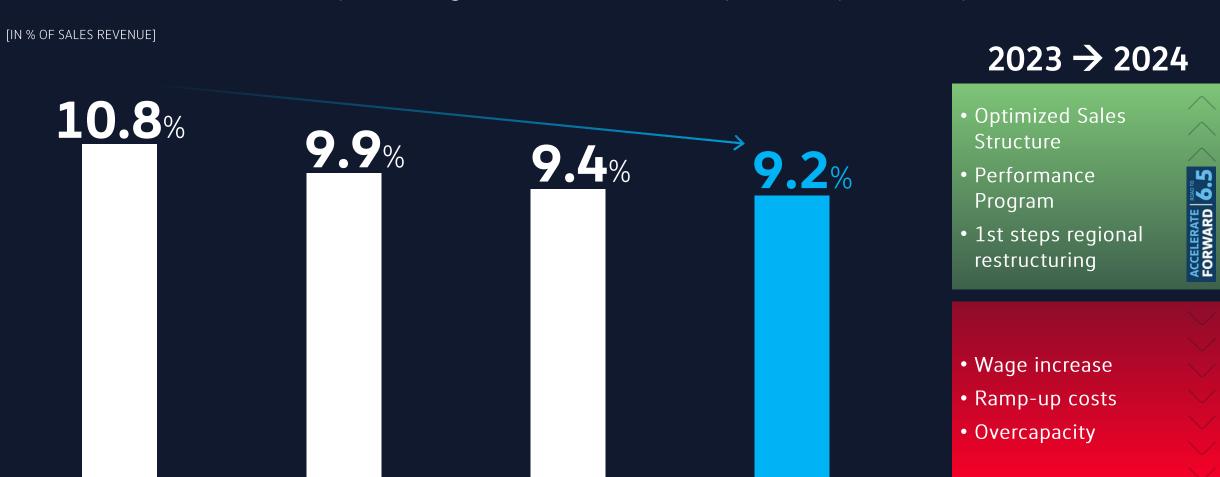
Proactive Performance Program mitigates some significant headwinds in 2024





Overhead Costs

Further decreased despite wage increases and updated product portfolio



2023*

2024



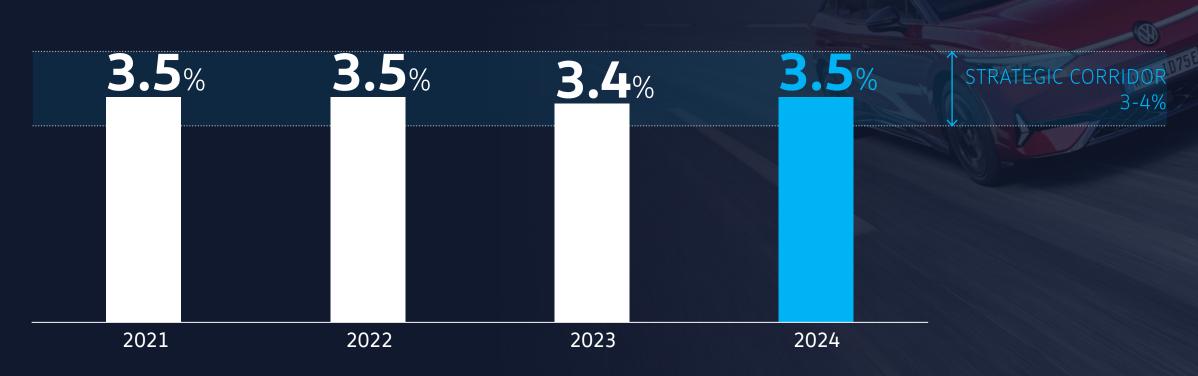
2021

2022

CAPEX

Strategic investments in innovative technologies lay the foundation for future growth

[IN % OF SALES REVENUE]

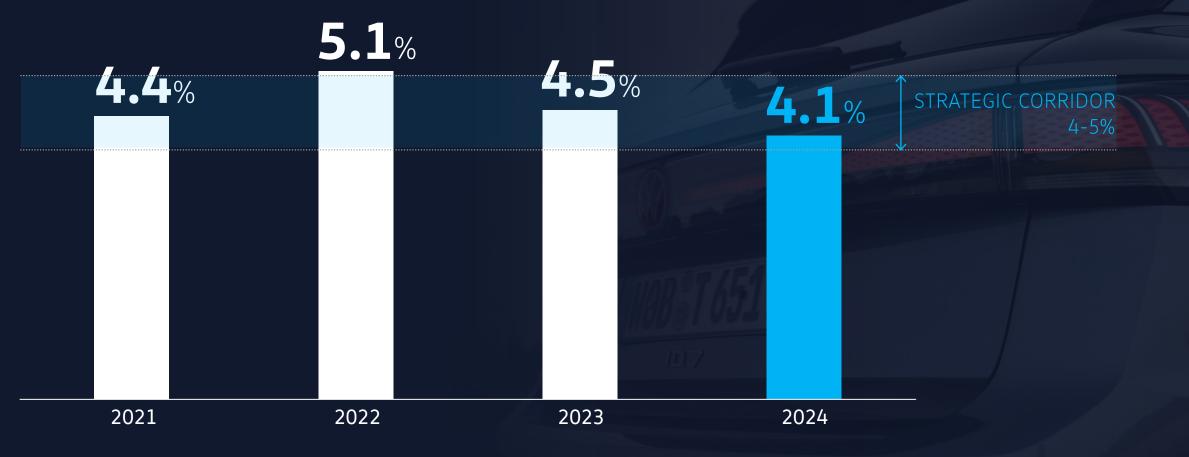




R&D

Enhanced efficiency fuels BEV transformation and drive train flexibility

[IN % OF SALES REVENUE]





Net Cash Flow

Inventories remain low - 2023 benefitted from a high inventory reduction





Outlook

Enhanced product portfolio and stringent cost focus will lead to solid profit growth until end of decade

	ACTUAL 2023	ACTUAL 2024	OUTLOOK 2025	AMBITION 2029
RETURN ON SALES	4.1%	2.9%	>4%	6.5%
© CAPEX	3.4%	3.5%	<4 %	3-4%
- R&D	4.5%	4.1%	<4 %	3-4%



A strategic response to mounting market challenges





Throughout the year, headwinds got stronger...

PERFORMANCE PROGRAM









STRONG HEADWINDS ...

Market decline

BEV transformation speed

New competitors (esp. China)

CO₂ regulations

Political and regulatory uncertainty

Inflation



Enhanced to suit challenging market environment

STRONG HEADWINDS ...

Market decline

BEV transformation speed

New competitors (esp. China)

CO₂ regulations

Political and regulatory uncertainty

Inflation

PROGRAM ADAPTATIONS AND NEGOTIATIONS

(ON TOP)

- Structural adjustment of technical capacities in Germany
- Utilization of cost advantages in technical development and production
- Achievement of wage agreement for sustainable reduction of labor costs
- ✓ Long-term reduction of personnel capacities in line with staffing needs
- Optimization of product portfolio and offering structure



"Future Volkswagen" agreement addressing three core areas

WAGE AGREEMENT Net cost effects [in € bn] ~1.0

2027

2028

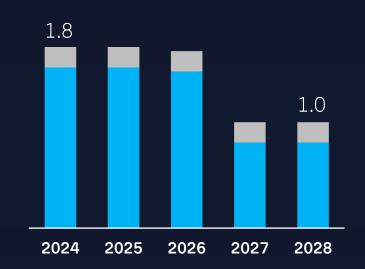
2029

2025

2026

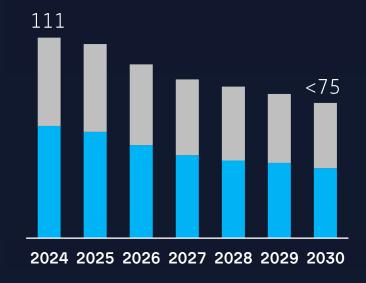
TECHNICAL CAPACITY

Installed technical capacity VW AG in Germany¹
[in mn units]



WORKFORCE

Number of VW AG Germany employees² [active workforce in '000]



Volkswagen Passenger Cars

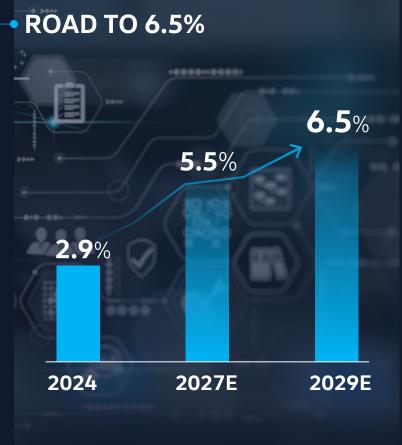
■ Volkswagen AG

Incl. Group Components, Commercial Vehicles, Group Functions and production



Consequent implementation of unprecedented steps will pave the way for sustainable growth







Portfolio transformations









Regions





ID. EVERY1 ELECTRIC MOBILITY FOR EVERYONE

An affordable, high-quality, and profitable electric Volkswagen – made in Europe for Europe. The Champions League of automotive engineering.



